

California Health Care Foundation

California's Mental Health Professionals | Part of a series, available at www.chcf.org.

CALIFORNIA HEALTH CARE ALMANAC QUICK REFERENCE GUIDE

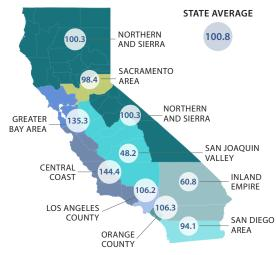
MARCH 2021

Licensed Mental Health Professionals

By Selected Specialty	2020
Marriage and Family Therapists	39,838
Clinic Social Workers	26,055
Psychologists	17,452
Psychiatric Technicians	. 8,951
Psychiatrists*	. 4,660
Professional Clinical Counselors	. 1,985

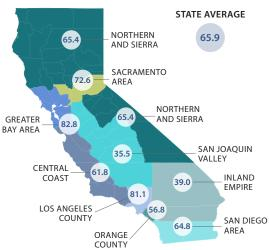
Licensed Marriage and Family Therapists

Per 100K Population, by Region, 2020



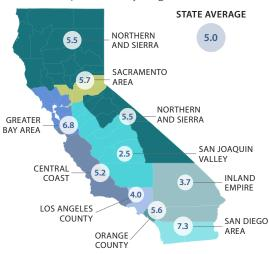
Licensed Clinical Social Workers

Per 100K Population, by Region, 2020



Licensed Professional Clinical Counselors

Per 100K Population, by Region, 2020



STATE AVERAGE NORTHERN 44.2 21.8 AND SIERRA SACRAMENTO 37.6 AREA NORTHERN 21.8 AND SIERRA GREATER 72.6 BAY AREA SAN JOAOUIN 16.2 VALLEY



akland, CA 94612

1438 Webster Street

California Health Care

10.238.1040

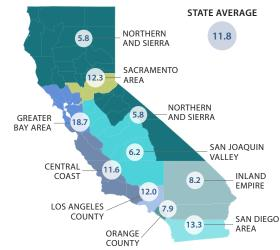
Suite 400

www.chcf.org

Foundation

Licensed Psychiatrists*

Per 100K Population, by Region, 2020



*Includes psychiatrists who have completed residency training and are active in patient care at least 20 hours per week

Sources: Public Information Licensee List, CA Dept. of Consumer Affairs; Survey of Licensees (private tabulation), Medical Board of California, January 2020; and Annual Estimates of the Resident Population for Counties in California: April 1, 2010 to July 1, 2019 (CO-EST2019-ANNRES-06), US Census Bureau, last modified March 26, 2020.

CALIFORNIA HEALTH CARE FOUNDATION

Licensed Psychologists

Per 100K Population, by Region, 2020