

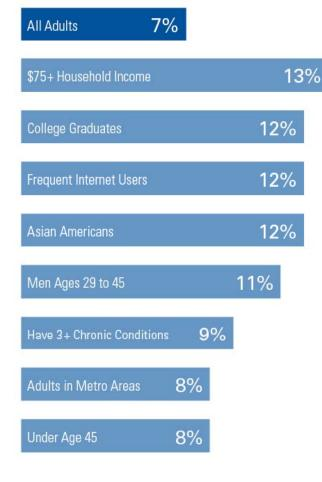
# Consumers and Health IT Groundbreaking National Survey Findings

National Press Club Washington, DC April 13, 2010

## Use of Personal Health Records, by Demographic Group

#### Have you used a PHR?\*

BASE: ALL ADULTS (n=1,849)

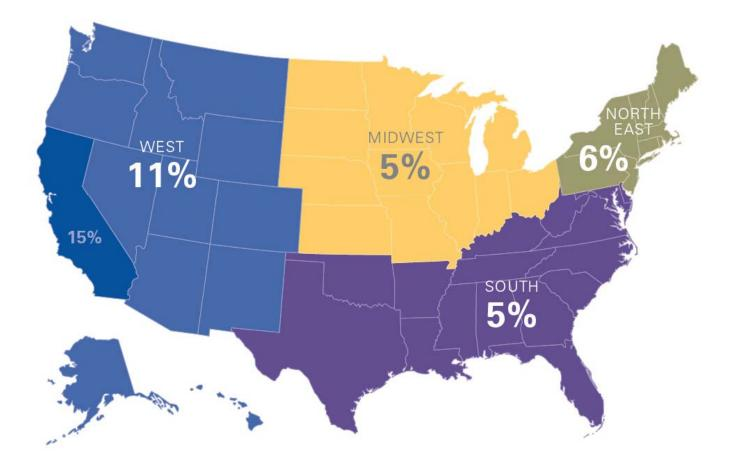


\*For the purposes of this survey, the following question was used to identify PHR users: "Some hospitals, doctors' offices, health plans, and different companies are offering Web sites where you could get, keep, and update your health information online. This information could be lab test results, medicines, doctors' visits, or other information. You would get a user name and password so that only you could see your information on this Web site. Have you ever used one of these Web sites where you can get, keep, or update your health information?"

# Use of PHRs, by U.S. Region

PERCENT WHO HAVE USED PHR

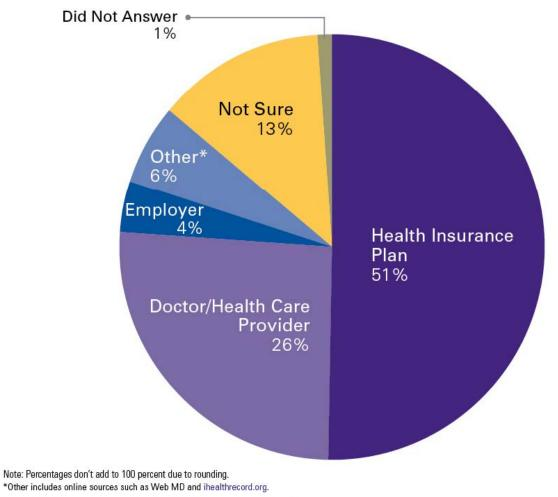
BASE: ALL ADULTS (n=1,849)



# **Sources of Personal Health Records**

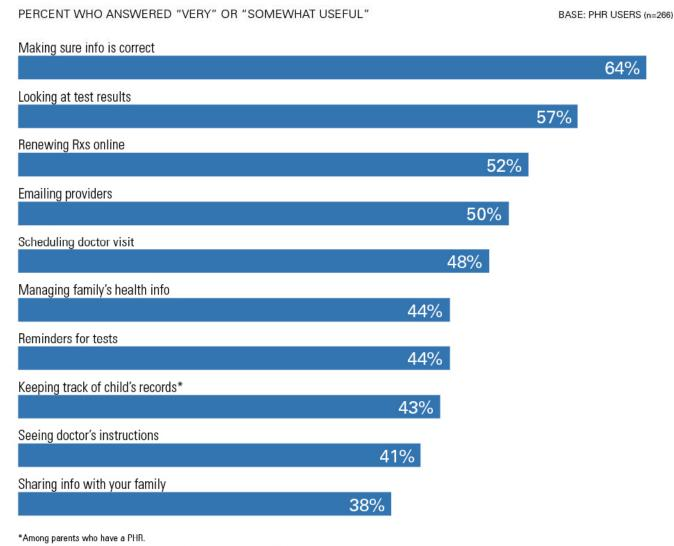
Is this Web site sponsored by...

BASE: PHR USERS (n=266)



# What Is Useful About a PHR?

Thinking about the times you looked at your online medical and health info, how useful was...



# **Effects of Using a PHR**

Using a PHR... PERCENT WHO ANSWERED "YES" BASE: PHR USERS (n=266) Made you feel like you know more about your health 56% Made you feel like you know more about the care your doctor gives you 52% Led you to ask your doctor a question you may not have asked before 40% Made you feel more connected to your doctor 38% Led you to do something to improve your health 32% Made it easier to talk to family about your health 31% Made you feel less likely to switch doctors 25% Led you to find missing or incorrect info 12%

# Who Uses and Benefits from PHRs

Current users are young, highly educated, higher income.

Yet, less educated, lower-income and chronically ill consumers have also discovered benefits from using a PHR, even though they are using it less:

- 58% of users with income < \$50,000 feel more connected to doctor (vs. 31% higher incomes)
- 55% of users w/o a college degree asked more questions (vs. 26% of college-educated users)
- 40% of respondents with two or more chronic conditions that use PHRs did something to improve their health (vs. 24% of others interviewed)

# Non-Users' Interest in PHRs, by Demographic Group

#### Interested in using a PHR?

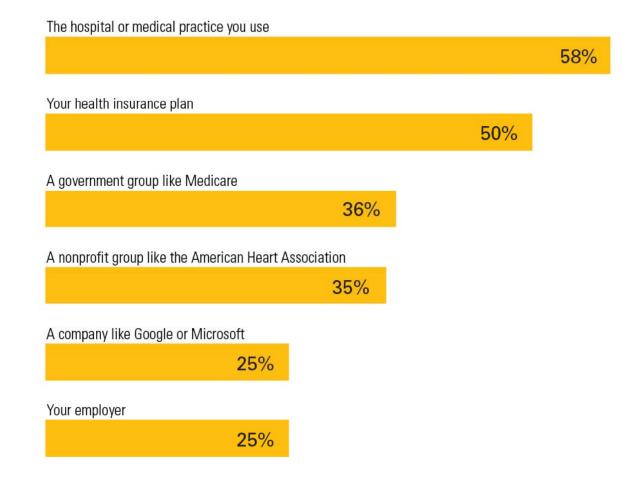
PERCENT WHO ANSWERED "VERY" OR "SOMEWHAT INTER	RESTED"	BASE: ADULTS WITHOUT A PHR (n		
All Adults	40%			
Asian Americans*				60%
Frequent Internet Users		54	4%	
College Graduates		52%	<b>b</b>	
Caregivers		50%		
Baby Boomer Women		50%		
Doctor Has EHR		50%		
Age 35 to 54		48%		
Residents of Western States		47%		

\*Small sample size (n=82). Source: Lake Research Partners, national health IT consumer survey, 2009–2010.

# **Non-Users' Preferences Toward PHR Source**

Would you be interested in using a PHR if it were from...

BASE: ADULTS WITHOUT A PHR (n=1,583)



# **Potential Barriers to Using a PHR**

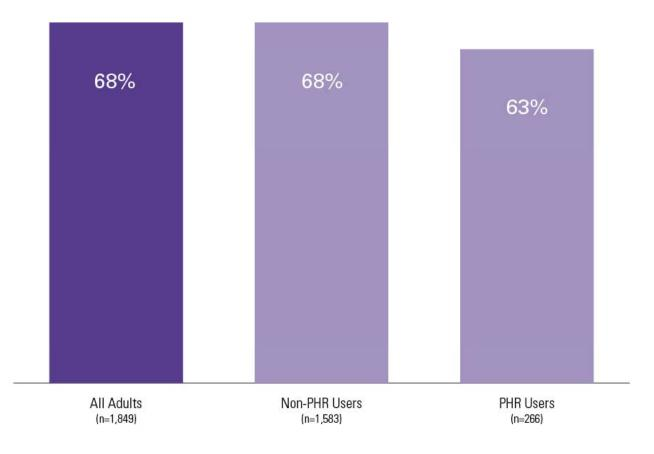
PERCENT OF NON-USERS WHO AGREE

BASE: ADULTS WITHOUT A PHR (n=1,583)

Worry about the privacy of my information 75% Don't need this to handle my health needs 61% Might cost too much 51% Would take too much time 38% Don't like computers/Internet 26%

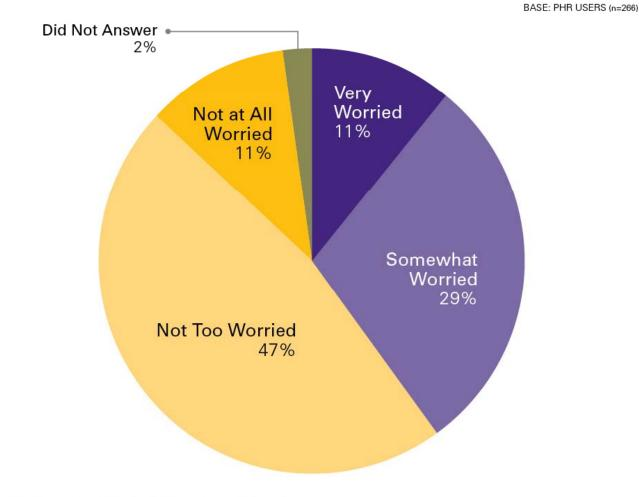
# **Attitudes About Privacy of Medical Records**

How concerned are you with the privacy of your personal medical records? PERCENT WHO ANSWERED "VERY" OR "SOMEWHAT CONCERNED"



# PHR Users' Attitudes About Privacy of Information in Their PHR

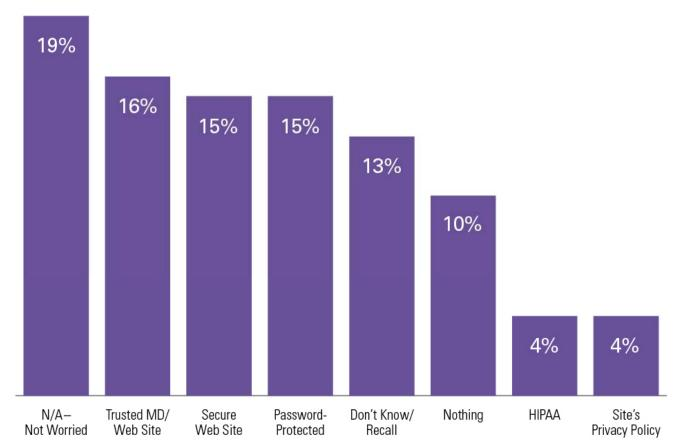
Now that you have your health information online, how worried are you about the privacy and confidentiality of your information?



### What Reassures PHR Users About Privacy Concerns?

Think back to when you were first able to look online at your health information, like lab tests. What made you feel that information would be kept safe and private?

BASE: PHR USERS (n=266)



Note: This was an open-ended question.

# Factors that Would Encourage Signing Up for a PHR

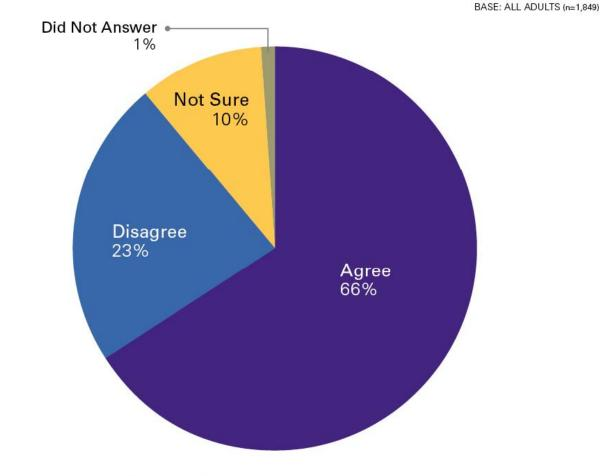
PERCENT SAYING THEY WOULD OR MIGHT SIGN UP IF...

BASE: ADULTS WITHOUT A PHR (n=1,583)

You trusted the organization			
		57	7%
There were strong laws and fines for Web sites if they let others look at your info			
		54%	
Your doctor told you that your information was safe			
		52%	
Web site had detailed privacy policy			
		51%	
Your friends or families used it and said info was safe			
		50%	
Would be told if anyone looked at info who should not have			
		50%	
Seal of approval on Web site, like on banking sites			
	489	%	
You learned about government privacy rules			
	46%		

# **Privacy Concerns in the Use of Information Technology**

Do you agree or disagree: Just like with online banking, we need to address privacy worries. But we should not let privacy concerns stop us from learning how technology can improve our health care.



For additional information contact:

# California HealthCare Foundation www.chcf.org